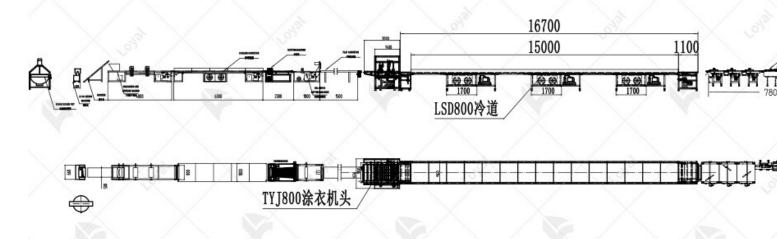
# Nutrition Bar Production Line: A Comprehensive G to Automated Manufacturing

#### **Detail Introduction:**

- 1.Introduction to the Nutrition Bar Production Line
- 2.Key Components of the Nutrition Bar Production Line
- 3.Benefits of an Automated Nutrition Bar Production Line Conclusion

If you want to know more story about LOYAL brand here can help you - https://www.facebook.com/Foodextruderfactory/

In recent years, the demand for healthy snacks, especially nutrition bars, has seen a tremendous increase. As consumers focus more on healthy eating and nutrition, nutr bars have emerged as a convenient and portable snack option. These bars are pack proteins, fibers, vitamins, and minerals, making them ideal for people on the go, fitne enthusiasts, and those seeking a quick yet nutritious meal. To meet this growing demanufacturers have turned to automated production lines designed specifically for efficient production of these nutritious snacks. In this article, we'll explore the key components, benefits, and technologies driving the evolution of the nutrition bar production line.



# 1.Introduction to the Nutrition Bar Production Line

The demand for healthy, convenient, and nutritious snacks has been on the rise in re years, fueled by a global shift toward healthier lifestyles. Consumers, more than ever looking for snacks that are not only delicious but also packed with essential nutrients

protein, fiber, vitamins, and minerals. This growing demand for convenient, nutritious options has resulted in the surge of popularity for nutrition bars—a versatile snack to caters to various dietary needs and preferences. Whether it's a protein-packed bar for athletes, a low-sugar snack for those monitoring their intake, or an energy boost for go consumers, nutrition bars have become an essential part of the global snack mark To keep up with the rapidly growing demand and consumer expectations, manufactu


have turned to automated production lines. These lines are specifically designed to efficiently produce a wide range of nutrition bars, such as protein bars, granola bars, bars, and other functional snack bars. With automation, manufacturers can meet high production volumes, maintain consistency in product quality, and reduce operational costs—key factors that are critical to staying competitive in the snack industry.

The nutrition bar production line is a fully automated system that combines severa stages, including mixing, molding, cooling, cutting, and packaging, into one seamless process. Automation not only enhances production efficiency but also allows for precontrol over ingredient proportions, temperature, and texture, ensuring that each bar the desired quality standards. By eliminating manual labor and minimizing human errautomated systems enable manufacturers to produce large quantities of high-quality nutrition bars quickly, while maintaining high levels of hygiene and safety in the produprocess.

In this article, we will dive into the various stages of the nutrition bar production line the initial raw material processing to the final packaging. We will also explore the technological innovations that are driving the evolution of these automated systems,

benefits to manufacturers, and the future of nutrition bar production in the context consumer demand for healthy, sustainable, and customizable snack options.

As the snack food industry continues to evolve, nutrition bar production lines will be heart of meeting consumer demands for healthier, on-the-go snack options. The ability produce large quantities of nutritious bars efficiently and at scale is more critical than and this article will highlight how the advancements in automation are helping manufactured these challenges head-on.



2. Key Components of the Nutrition Bar Production Line

The nutrition bar production line is composed of several key components that work unison to efficiently produce high-quality bars. Each part of the process is automated ensuring a consistent product while minimizing labor costs and improving overall efficiently.

# 1. Sugar Melter

The production of nutrition bars often involves the use of syrup-based ingredients, su glucose syrup or honey, which act as binders to hold the other ingredients together. It sugar melter is used to heat and melt these sugar-based ingredients to the desired consistency. It is crucial for the sugar to be melted uniformly and at a controlled temp to avoid caramelization, which could affect the texture and flavor of the bars.

The sugar melter typically uses a precise heating system to control the temperature, ensuring the syrup remains smooth and viscous. This system is also designed to make the syrup at the perfect consistency to allow for easy mixing with the dry ingredients in next step of the production process.

## 2. Mixer

Once the syrup is melted, it is time to mix it with the dry ingredients, such as protein powder, grains, seeds, and nuts. The mixer is responsible for combining all the ingruniformly, ensuring that every bite of the bar has the same flavor, texture, and nutritic profile. The mixer uses rotating blades or paddles to thoroughly blend the wet and dringredients, ensuring that they are evenly distributed and no clumps form.

Advanced mixers also incorporate cooling systems to protect heat-sensitive ingredient such as vitamins and probiotics, from degradation due to high temperatures. The effective such as vitamins and probiotics, from degradation due to high temperatures.

of the mixing process is crucial, as inconsistent mixing can lead to variations in texture taste, which would negatively impact the final product.

## 3. Hoister (Transport System)

After the ingredients are thoroughly mixed, the mixture needs to be transferred to the step in the production process. The hoister (or conveyor system) is responsible for not the mixture from one machine to the next with minimal manual handling. This not only improves efficiency but also helps maintain cleanliness and hygiene in the production environment.

Hoisters can vary in type, including belt conveyors, pneumatic systems, or spiral el , depending on the specific requirements of the production line. These systems are d to minimize the risk of contamination and ensure a smooth flow of materials throughout production process.

## 4. Block Molding Machine

The next step is shaping the mixture into bars. The block molding machine is used the ingredients into the desired shape. The mixture is pressed into molds or rolled into strips, which are then cut into individual bars. The molding machine uses rollers or to shape the mixture, and then a rotating blade or hydraulic cutter ensures that each uniform in size and weight.

The mold design can be adjusted to produce bars of different sizes or shapes, depending the market needs. For example, bars can be made in square, rectangular, or even more creative shapes, such as heart-shaped or circular bars. Additionally, coating systems be used to apply chocolate, yogurt, or other coatings to the bars, adding an extra layer flavor and texture.

# 5. Cooling Conveyor


After the bars are molded, they need to be cooled before packaging. The cooling cor is a crucial component that ensures the bars are cooled to the right temperature before move on to the next stage. Cooling is necessary to prevent the bars from becoming to sticky, which could affect the packaging and overall product quality.

Cooling is usually done using air circulation, with cooling fans or a cooling chamber circulates cold air around the bars as they move through the conveyor system. The coprocess must be carefully controlled to avoid over-cooling, which could result in a protection that is too hard or brittle.

# 6. Packaging Machine

Once the bars are cooled and properly shaped, they are ready to be packaged. The packaging machine is responsible for sealing the bars in protective packaging, which prevents them from being exposed to moisture, air, or other contaminants that could their shelf life. The packaging machine uses flow wrap, pillow packs, or other forms

The packaging machine can also be equipped with additional features such as autor labeling, weighing systems, and coding systems that help track the product's produdate and batch number. In some cases, manufacturers may also use nitrogen flushivacuum packaging to extend the shelf life of the bars and keep them fresh for longer



3. Benefits of an Automated Nutrition Bar Production Line

# 1. Increased Production Efficiency

An automated production line significantly increases production efficiency. Automatic eliminates the need for manual labor in several stages of production, allowing the line operate continuously and produce high volumes of nutrition bars at a much faster rate traditional manual methods. This increased efficiency is particularly beneficial for meeting the growing demand for nutrition bars in the market.

# 2. Consistency and Quality Control

With automation, the risk of human error is minimized, ensuring that every batch of n bars is produced with the same high-quality standards. Automation ensures that the proportions of ingredients are consistent, the mixing process is even, and the molding cutting processes are precise, resulting in bars that are uniform in size, weight, textur flavor.

# 3. Flexibility in Production

Modern nutrition bar production lines are highly flexible and can be adjusted to accommodate different types of bars, such as protein bars, energy bars, or fiber bars

simply adjusting the molds and ingredient ratios, manufacturers can produce a wide of bars to meet different consumer preferences. This flexibility allows manufacturers to evolving market trends and consumer demands.

### 4. Reduced Costs

The automated production line helps reduce operational costs by eliminating the nemanual labor and minimizing the risk of errors that can result in wasted ingredients. Additionally, energy-efficient machines reduce energy consumption, further lowering production costs over time. The reduced reliance on human workers also helps manufacturers avoid labor shortages or turnover issues.

# 5. Sustainability

Sustainability is a key consideration for many manufacturers today, and automated production lines can help improve the sustainability of nutrition bar production. By rewaste, using energy-efficient equipment, and incorporating eco-friendly packaging, manufacturers can meet consumer demand for sustainable and environmentally consproducts. Automated systems also make it easier to monitor and optimize resource useducing unnecessary waste in the production process.



#### Conclusion

As the global demand for healthy, convenient, and nutritious snacks continues to rise nutrition bar production line plays a vital role in helping manufacturers meet these consumer preferences. This advanced automated system has significantly transformer production process, allowing companies to produce large quantities of high-quality barquickly, efficiently, and consistently.

The benefits of automated production lines are clear: improved production efficience minimized labor costs, consistent product quality, and reduced waste. These systems only allow manufacturers to meet the market's growing demand but also offer the flex needed to produce a wide variety of nutrition bars, from protein-packed snacks to fibe alternatives, catering to the diverse dietary needs of consumers. Whether producing fitness enthusiasts, health-conscious individuals, or those looking for on-the-go meal replacements, the nutrition bar production line offers the versatility needed to adapt these ever-changing market demands.

In addition to operational efficiencies, automated systems also significantly contributed sustainability. The focus on energy-efficient machinery, waste reduction, and eco-frie packaging aligns with growing consumer preferences for products that support sustain As consumers become more environmentally conscious, manufacturers will need to a green practices not just in the ingredients they use, but also in the way they produce package their products. Automated production lines provide the tools to help manufacturers achieve these sustainability goals, ensuring both financial success an environmental responsibility.

Looking to the future, the role of artificial intelligence (AI) and the Internet of Things will become increasingly important. These technologies will allow manufacturers to the production process even further, utilizing data-driven insights to predict potential reduce downtime, and improve overall production efficiency. AI can also help to bette predict consumer trends, allowing manufacturers to adjust their recipes or packaging according to market demand.

Moreover, the integration of renewable energy sources into the production process likely become more prominent, reducing the overall carbon footprint of production. As industries face stricter environmental regulations, the nutrition bar production line and need to evolve to meet these standards, while still maintaining production speed and quality.

The continued innovation of automated production lines will also likely lead to incre customization of nutrition bars, with manufacturers being able to create personalized options that cater to specific dietary needs. From plant-based bars to allergen-free options the ability to fine-tune production based on customer needs will become a significant in staying competitive in the marketplace.

In conclusion, the nutrition bar production line is not only a game-changer in terms production efficiency but also a key driver in meeting the evolving needs of the health conscious snack market. Manufacturers who embrace automation, energy efficiency, sustainability will not only improve their operational performance but will also be bette equipped to face future challenges in the industry. As consumer demand for nutritious portable snacks continues to rise, the automated production line will play an increasimportant role in shaping the future of the snack food industry, allowing manufacturer meet the demand for healthier, on-the-go snack options while maintaining high stand quality and environmental responsibility.